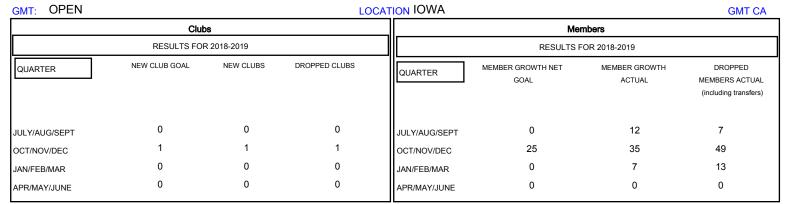
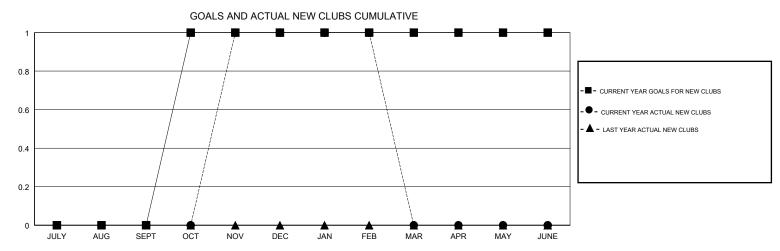


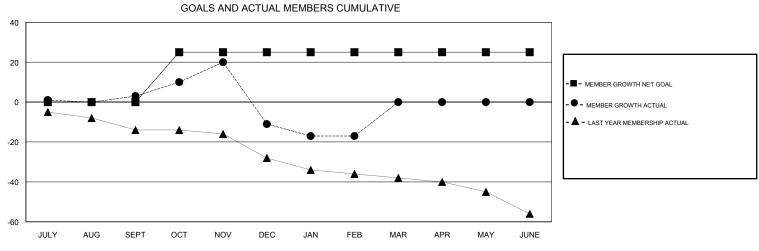
MONTHLY MEMBERSHIP PROGRESS REPORT

District 9 SE

Results as of: 02/28/2019







DROPPED CLUBS: 1		19 CLUBS OF 49 ADDED 1 OR MORE NEW MEMBERS	GENDER DISTRIBUTION MALE 769 (69.53%) FEMALE 337 (30.47%)	
DROPPED MEMBERS			Women Percentage Fiscal Year Goal: 32%	
DECEASED	10	CLICK HERE FOR CUMULATIVE MEMBERSHIP DATA	TOTAL FAMILY UNIT MEMBERS	231
CLUB CANCELLED	9			116
OTHER	50		FAMILY MEMBERS PAYING HALF DUES	
TOTAL	69			